**08 Submitting A Complaint** 

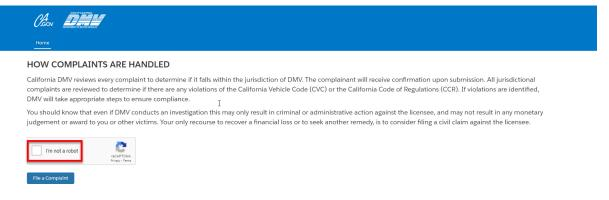
**Complaints Page URL:** 

https://digital.dmvonline.ca.gov/complaints

Before you begin:

You are a member of the public and wish to lodge a complaint against an entity licensed by the DMV.

#### Complaints Home Page is displayed



1. This is the main complaints page.

2. Complaints may be submitted by any member of the public; you are not required to be registered or logged in to submit a complaint.

3. Check the checkbox next to I'm not a robot

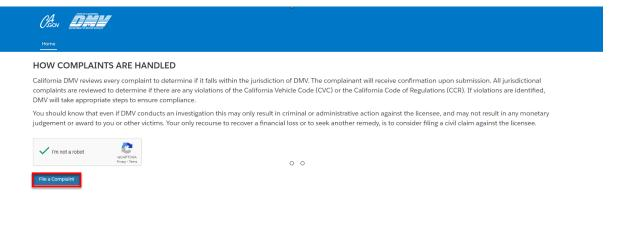
### ReCAPTCHA page is displayed



1. Before you begin you must solve a ReCAPTCHA to ensure that all complaints are coming from a real person and not an automated process.

2. Solve the puzzle and click the Verify button.

#### Complaints Home Page is displayed



1. Select File a Complaint.

B

#### Complainant Information page is displayed

Complainant Information  Central linenes Tune You Want to File a Convolution Academic  Personal Information  First Name Final Prone Number  Steps  Complainant Information Com			
Street Address	Select a lifence Time You We     Personal Information     Text Name     Jeynall	t to File a Convoluint Analost	Complainant Information     Complaint Information     Attach Documentation     Sign and Submit

- 1. Select the license type you wish to file a complaint against (Required).
- 2. Enter your first name (Required).
- 3. Enter your last name (Required).
- 4. Enter your Email Address (Required).
- 5. Enter your Phone Number (Optional).
- 6. Enter your Street Address (Optional).
- 7. Enter your City, State, and Zip Code (Optional).

8. Select the checkbox if you wish to remain anonymous to the Business and/or individual you are filing a complaint against. *Please note that checking this checkbox will not prevent CA DMV from seeing your information, just that your information will not be made available to the business and/or individual you are filing a complaint against.* 

9. Select Next.

Complaint Information Page is displayed

Complaint Information   Business Information  Business Name  Business Name  In this hundress colline only?  Yes  No		ione Number (nur@ion@oly)	• c	s omplainant Information omplaint Information ttach Documentation ign and Submit gen and Submit
* Business Address * Business City Business License Number Is this complaint related to a specific * Tes • No * Complaint Description	*Business State	*Business Zip Code	ä	

2. Enter the Business' name (Required).

3. Enter the Business' phone number (Optional).

4. Enter the Business' Email Address (Optional).

5. Select the Yes radio button if the business is online only. For this type of business, you will not have to enter address information.

6. Otherwise, select the no radio button, then you are required to enter a Business Address, Business City, Business State, and the Business Zip Code.

- 7. Enter the Business License Number (Optional).
- 8. Enter the Incident Date (Required).
- 9. Choose whether the complaint is related to a specific vehicle by selected the correct radio button.
- 10. If the Yes radio button has been selected, enter information about the vehicle (Required).

11. Enter a description of your complaint here (Required).

Please check this box if you would like t	o include an individual to this complaint.	
ndividual Information		
First Name	* Last Name	
I		
mail Address	Phone Number	
omplaint Description		_

1. Choose whether you'd like to include an individual in your complaint by checking the box.

2. If the box has been checked, enter information about the individual. First and Last name are required, while email address and phone number are optional.

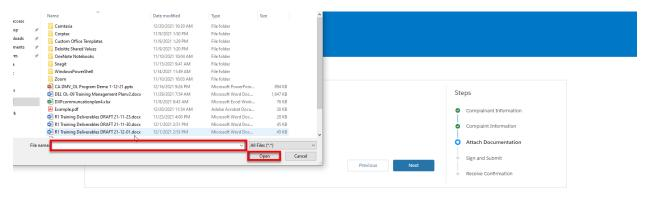
3. Select Next.

Document Upload page is displayed

Attach Documentation	Steps
Attach files that support your complaint.	Complainant Information
Upload and attach files   Upload Files  Or drop files	Complaint Information
Color disp mes	Attach Documentation
	Previous Next
	Receive Confirmation

- 1. On this page you can upload documents and other files that support your complaint.
- 2. Select the Upload Files button.

### File Upload dialog is displayed



- 1. Select a file on your computer.
- 2. Select Open.

## File Upload Progress Bar is displayed

Изоч <b>Пре 1</b>		
Attach Documentation Attach files that support your complaint. Upload and attach files Upload Files Or drop files	Upload Files	Steps Complainant Information Complaint Information Attach Documentation Sign and Submit Receive Confirmation
	1 of 1 file uploaded	

1. A file upload progress bar will appear.

2. When the file upload is complete, a green checkmark will appear, and the Done button will be available.

3. Select Done.

# Document Upload page is displayed

Home	
Attach Documentation Attach files that support your complaint.	Complainant Information
Upload and attach files      Upload Files Or drop files	Complaint Information C Attach Documentation
Example pdf	O O Previous Next Receive Confirmation

1. Select Done.

				S	teps
Sign and Submit				51	leps
Select a License Type You Want to File a Comple	aint Against			0	Complainant Information
Driving School	antespanar				Complaint Information
				Ĩ	complaint information
✓ Complainant Information				0	Attach Documentation
First Name		Last Name			Sign and Submit
Bill		Smith			
Email		Phone Number	0		Receive Confirmation
bilismith001@mailinator.com		5105555550	210222220		
Street Address					
100 main st					
City	State CA		Zipcode		
orange	CA		92864		
Select checkbox to be anonymous t	o individual and/or busir	ness I am filling against.			
✓ Complaint Information					
Business Name					
Maude's Driving School					
Business Email Address		Business Phone Number	(numbers only)		
Maudedrives@mailinator.com			and a construction of the second s		
Is this business online only?					

# Review, Sign, and Submit Complaint page is displayed

1. Review the information you have entered.

Purchase Date				
<b></b>				
Complaint Description				
Maude was very rude, smoked during the lesson, and tol	ald me it was OK to I	text while driving sometin	nes	
				14
Individual Information				
First Name	L	ast Name		
Maude		Instructor		
Email	P	hone Number		
Complaint Description				
Maude was the person who taught the class				
mease may the persentative tanging the class				11
				h
				ļ.
<ul> <li>Electronically Sign</li> <li>Please type your first and last name below to electronically</li> </ul>				ţ,
Electronically Sign Please type your first and last name below to electronically then check off on the below statement. The complaint can				4
Electronically Sign Please type your first and last name below to electronically then check off on the below statement. The complaint can Signature				li.
Electronically Sign Please type your first and last name below to electronically then check off on the below statement. The complaint can				11
Electronically Sign Please type your first and last name below to electronically then check off on the below statement. The complaint can Signature				4
Electronically Sign Please type your first and last name below to electronically then check off on the below statement. The complaint can Signature First and last name				4
Electronically Sign Please type your first and last name below to electronically then check off on the below statement. The complaint can Signature First and last name	nnot be submitted v	without both.		1
Electronically Sign Please type your first and last name below to electronically then check off on the below statement. The complaint can Signature First and last name  Please enter correct name in signature	nnot be submitted v	without both.		je.
Electronically Sign Please type your first and last name below to electronically then check off on the below statement. The complaint can Signature First and last name  Please enter correct name in signature	nnot be submitted v	without both.		h.
Electronically Sign Please type your first and last name below to electronically then check off on the below statement. The complaint can Signature First and last name Please enter correct name in signature The information contained in this form is true, correct,	nnot be submitted v	without both.		b.
Electronically Sign Please type your first and last name below to electronically then check off on the below statement. The complaint can Signature First and last name Please enter correct name in signature The information contained in this form is true, correct,	nnot be submitted v	without both.	Previou	<i>b</i>

Review, Sign, and Submit Complaint page is displayed

- 1. At the bottom of the screen, electronically sign your complaint.
- 2. Enter your first and last name, exactly as they appeared in your complaint.

3. Click the checkbox to certify that the information provided is true, correct, and complete to the best of your knowledge.

4. Click the Next button.

Submission Confirmation page is displayed

Receive Confirmation			Steps
Your complaint against Maude's Driving School was submitted.			Complainant Information
The complaint number is PC-0000000161 A copy of your submission was sent to you via email.			<ul> <li>Complaint Information</li> </ul>
			Attach Documentation
	Go to Home	File Another Complaint	Sign and Submit
			Receive Confirmation

- 1. A confirmation will appear.
- 2. The complaint submission process is complete.

2. You will also receive a confirmation by email to the email address you used to file the complaint.